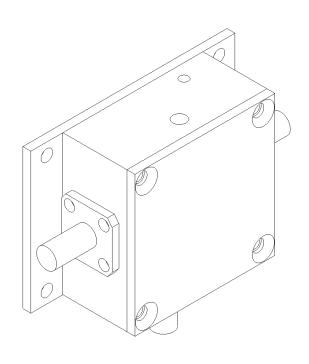
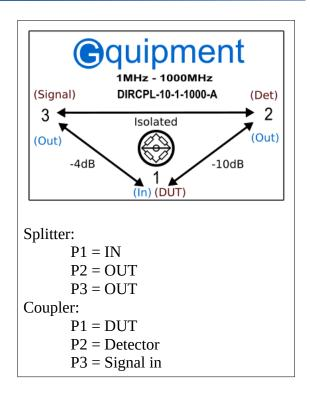


# DIRCPL-10-1-1000-A-XX Directional Coupler, 10 dB coupling





#### **Features**

· Directional coupler

• Frequency range: 1 - 1000 MHz

Coupling : 10 dBInsertion loss : 4 dB

· High isolation

3 SMA ports

Very low return loss

Solid aluminium case

RoHS compliant

#### **Applications**

- Directional coupler
- Radio-frequency applications
- Test equipment
- HAM radio
- HF, VHF and UHF bands

#### **General description**

This three port device samples incident or reflected power without disturbing the transmission line (P1–P3).

It has a flat insertion loss and coupling. Isolation is > 40 dB over the entire operating range. Port 1 (DUT) has a low return loss, which keeps measurements errors due to impedance mismatch low.

The unit is designed for 50 ohm systems. It is housed in a milled aluminium enclosure.



# **Specifications**

#### General

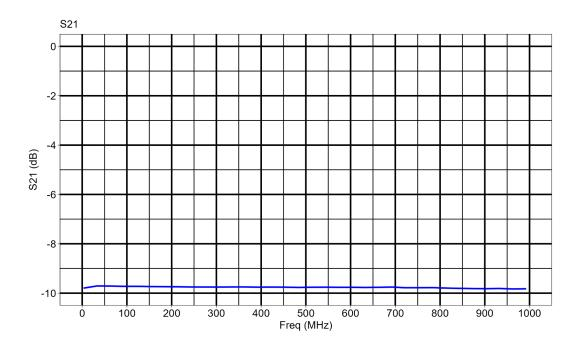
Item	Value	Tolerance	Dimension
Maximum signal power	23	-	dBm
Number of (female) SMA connector ports	3	-	-
Box weight DIRCPL-6-1-1000-A	0.056 (YF-01) 0.053 (NF-01)		kg
Outer dimensions (width x depth x height)	35 x 35 x 20	0.1	mm

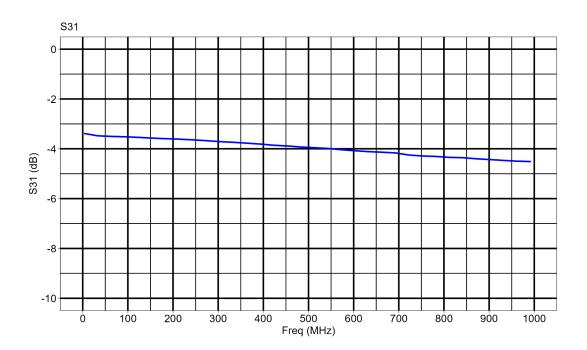
## Versions

Туре	Feature	
DIRCPL-10-1-1000-A- <b>NF</b>	Box without mounting flange	
DIRCPL-10-1-1000-A- <b>YF</b>	Box with mounting flange	



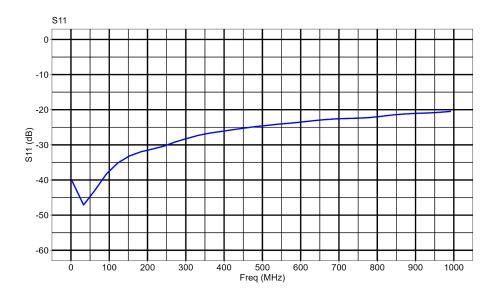
## S-parameters

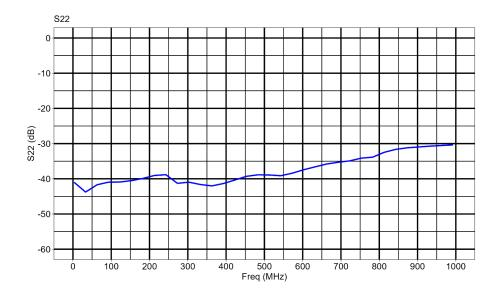


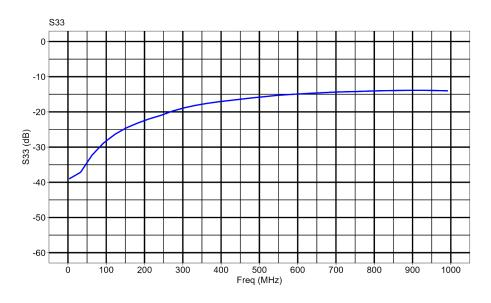




# S-parameters (continued)

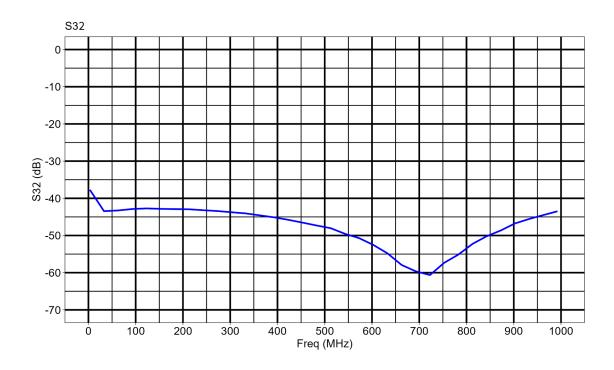


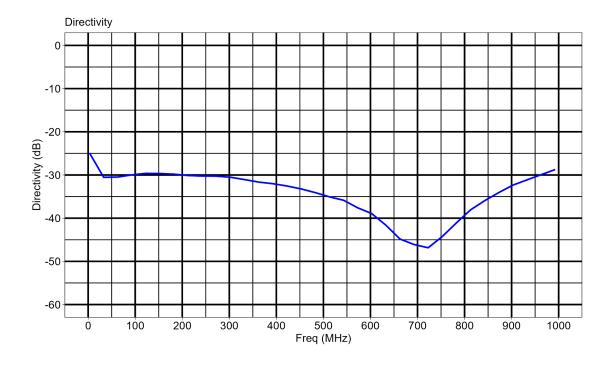






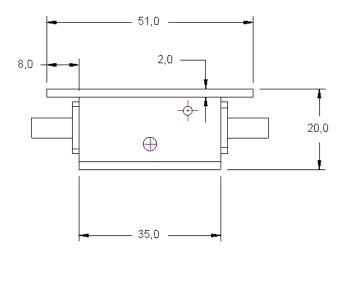
# S-parameters (continued)

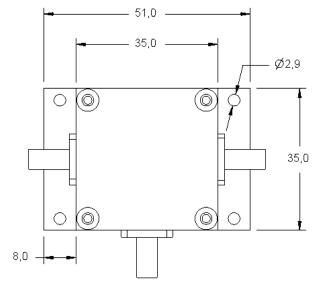


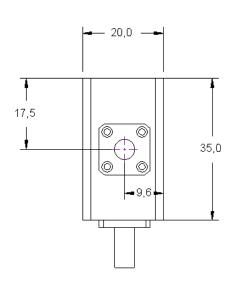




## **Enclosure Drawings**







Note1: All measures in mm. Tolerance: 0.1 mm.

Note2: Drawing shows the DIRCPL-10-1-1000-A-YF version only. However, all dimension for the version DIRCPL-10-1-1000-A-NF are identical with the exception of the mounting flanges at the bottom side of the box, which don't exist in the '-NF version.



# **Revision history**

Revision	Status	Date
007	Released	March 15, 2024

## Legal

Specifications are subject to change without notice.

www.gquipment.com